# Körting Steam jet chilling plants

The environment-friendly alternative amongst chilling plants









### **Applications**

Usually, conventional steam jet chilling plants are equipped with electrically driven mechanical compressors. Such plants show obvious disadvantages as they generate additional energy costs, increased maintenance of rotating components and therefore higher investments for safe operation.

Steam jet chilling plants by Körting provide an environment-friendly alternative at reasonable costs compared with traditional chilling plants. If sufficient motive steam is available, the ad-

vantages of the Körting plants are convincing. Körting chilling plants are particularly efficient when processes provide excess or residual steam. This means high efficiency for the entire process, and, at the same time, good chilling performance at high availability and low need of maintenance.

The required cooling water volume is larger than with mechanical compression chilling circuits, but it is comparable to absorption plants.



28 MW steam jet chilling plant in Egypt, cooling of 1 600 m $^{\!3}/\!n$  from 35  $^{\circ}C$  to 20  $^{\circ}C$ 



About 1.4 MW steam jet chilling plant in Stendal, cooling of about 72 m $^3$ /h from 25  $^{\circ}$ C to 8  $^{\circ}$ C



24 MW steam jet chilling plant Petro China/Sichuan refinery, cooling of 2 300 m³/h from 29 °C to 20 °C

### **Function**

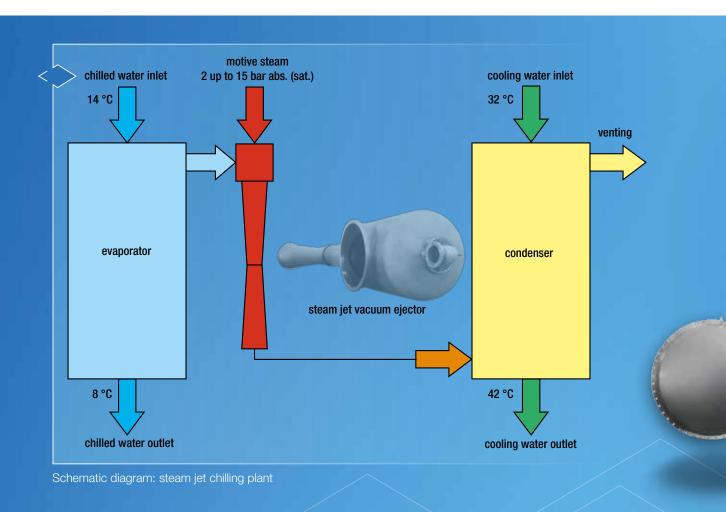
Körting steam jet chilling plants take advantage of the principle of flash evaporation. The liquid to be chilled is being passed through a flash evaporator. The pressure in the evaporator is below the steam pressure of the liquid.

As a result of the flash evaporation process, part of the liquid evaporates (flash steam); evaporation heat is deducted from the heat capacity of the liquid. This causes the liquid to cool down to the boiling point of the respective evaporation pressure (vacuum).

The application is only limited by the freezing point of the liquid to be cooled.

The resulting flash steam will be sucked off by a Körting steam jet vacuum ejector, then compressed and finally condensed in a downstream condenser. The respective pressure level is defined by the temperature of the used cooling medium.

This condenser has to be vented until atmospheric pressure is reached. For this process Körting steam jet vacuum ejectors or liquid ring pumps have proven to be ideal.





#### **Advantages**

- basically no rotating and moving components
- simple and good handling, even with large volume flows and chilling performances
- environment-friendly as no special refrigerants are required (water serves as refrigerant)
- summertime peak load can be covered by the difference in demand of heating steam between summer and winter
- high operational safety
- low maintenance
- simple set-up and easy handling
- long service life
- corrosive media can be dealt with flexibility (use of various successfully tested materials from plant building)
- electrical energy feed is not necessary (except for transporting chilled water and cooling water)
- Körting has many years of experience in the development, design, manufacturing, commissioning and maintenance of steam jet chilling plants

### **Options**

Direct contact condensers are common in use (mixing condensers). Evaporated cooling liquids, cooling water and motive steam are mixed during operation (see figure on the left). By means of surface condensers this kind of mixing can be avoided. Multi-stage evaporators and condensers reduce the steam and cooling water consumption.



### Requirements

Increased requirements demand high performance. As with all technical processes the following applies:

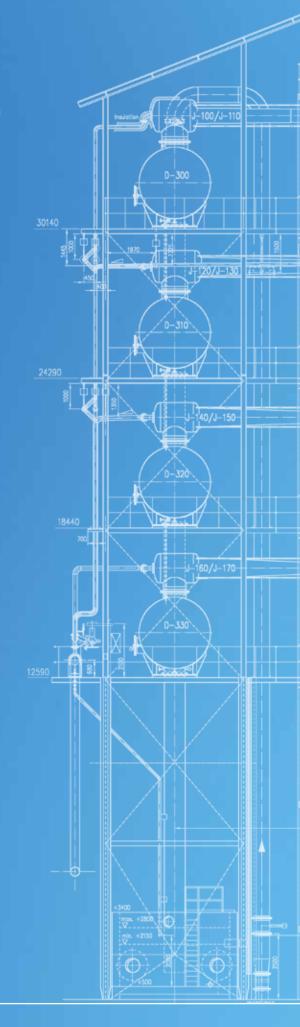
# Sometimes less is more – the optimum design saves costs!

Alongside the plant size and the actual cooling performance Körting considers the following for individual design in order to reach high energy efficiency:

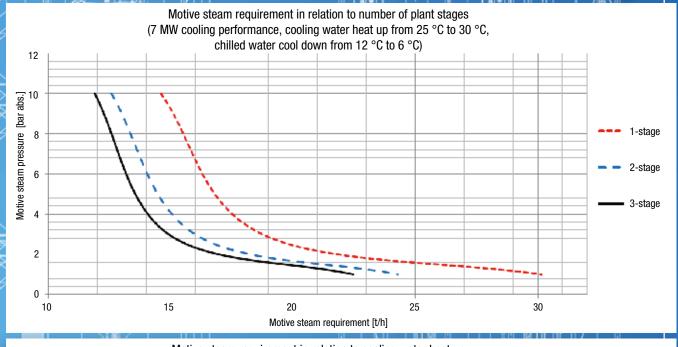
- The lower the required chilled water temperature has to be, the more motive steam is needed.
- The required motive steam flow decreases with an increasing motive steam pressure.
- Multi-stage steam jet chilling plants reduce operational costs and the demand for steam/cooling water considerably. This means that higher investment costs pay off quickly.
- The higher the cooling water temperature at the condenser inlet, the more motive steam is required.
- The more cooling water is available, which means, the less the cooling water heats up, the lower the required motive steam flow.
- In contrast to the countercurrent operation a cocurrent operation requires slightly more motive steam at a similar cooling water flow. However, it permits the space-saving 1-tower design.

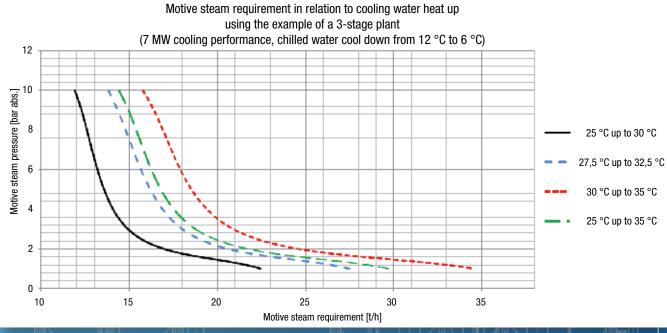
#### What else has to be taken into account:

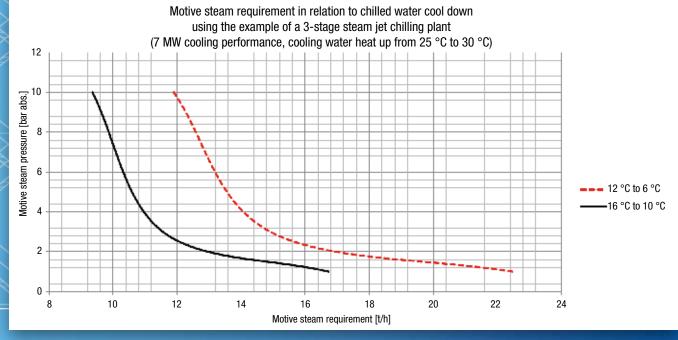
- How long runs the plant? During the whole year or during a certain season only?
- Are there any variations regarding the cooling water inlet temperature (why, when and how strong)?
- Are refrigerants and cooling fluids allowed to mix?
- Are there any requirements regarding corrosion?
- Which build up concept is the most favourable one?
- Shall the build up be horizontal or vertical?
- Does a steel construction already exist? Which load can it bear? Is a steel construction required at all?







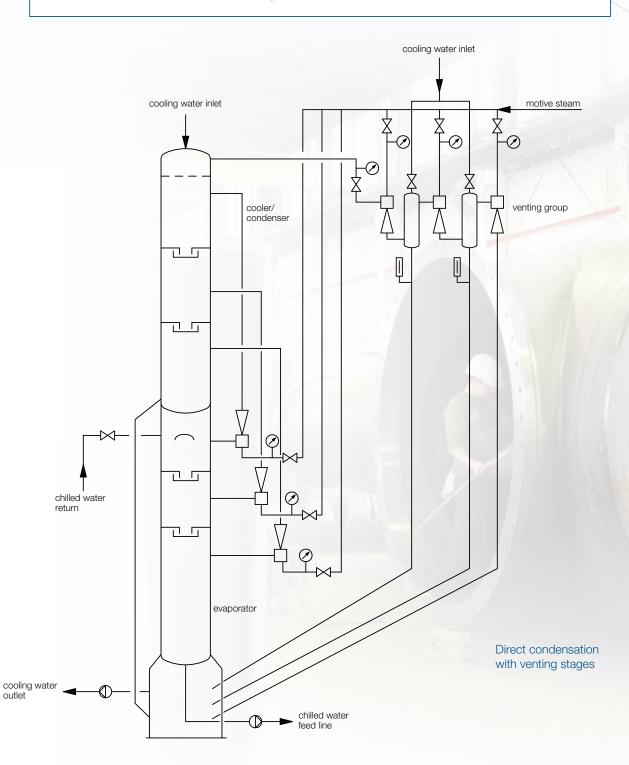




# **Designs**

#### There are different designs of steam jet chilling plants:

- free- and self-supporting constructions with own steel construction (no separate steel construction)
- constructions fitted in existing steel constructions
- tower design
- bridge design
- cocurrent or countercurrent operation
- direct condensation (with Körting mixing condensers)
- indirect condensation (with Körting surface condensers)







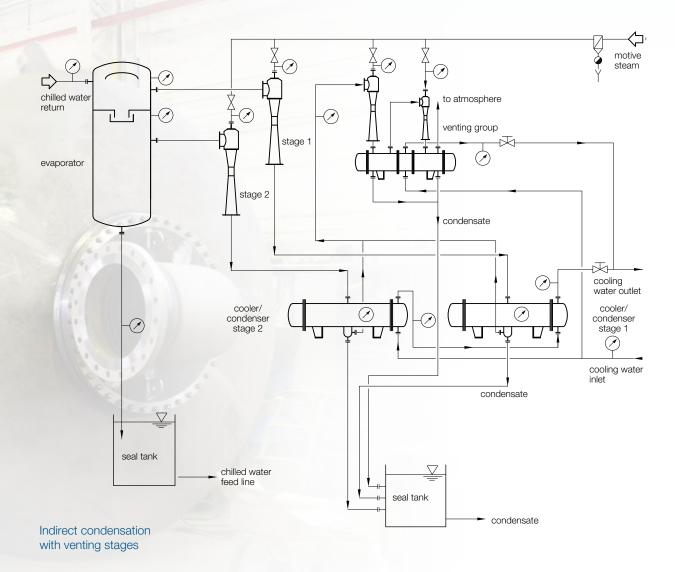
1-tower design, 3-stage

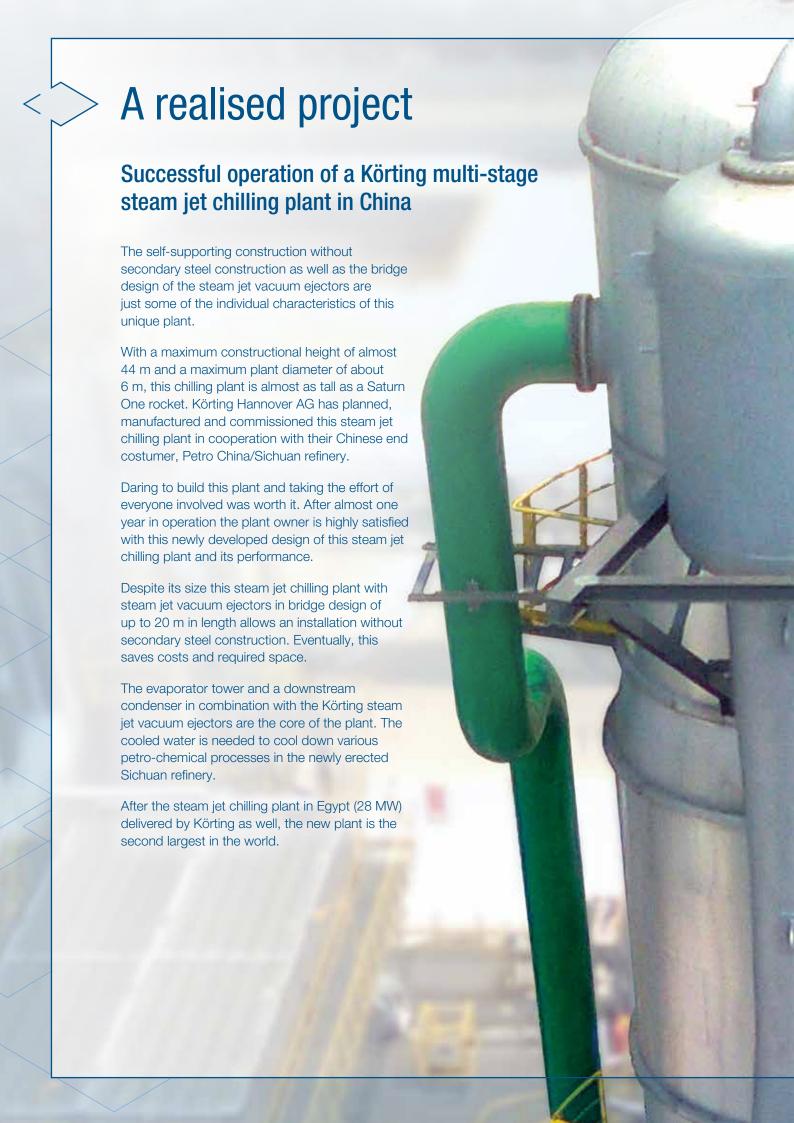



Bridge design with separate steel construction, option of a 2-tower design, 4-stage, cocurrent plant



Bridge design, self-supporting (without separate steel construction), 2-tower design, 3-stage, countercurrent plant









### Körting Hannover AG

Badenstedter Straße 56 30453 Hannover Germany

Tel.: +49 511 2129-259 Fax: +49 511 2129-223

st@koerting de

www.koerting.de