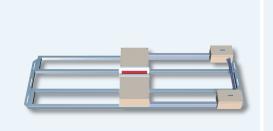


Material moisture

for planiform products static and traversing measuring heads

AF · RF MP 120



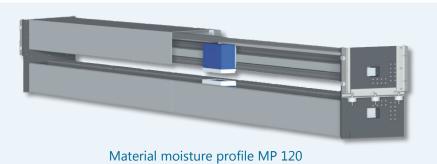
Material moisture AF 120 • RF 120

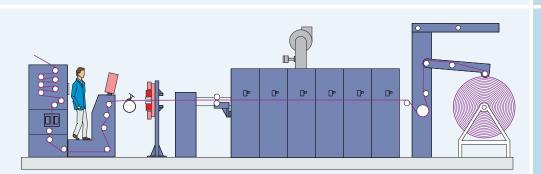


PLEVA evaluation box MWB











Material moisture line

Type AF 120 Type RF 120

FEATURES OF PRODUCT

- · Measurement is contact-free
- · Measuring non hazardous
- · Wide measuring range
- · Highly accurate measurement
- Large distance between measuring heads up to 110 mm
- · Large measuring area 250 mm wide

Moisture measurement static

Applications of static microwave heads

PLEVA material moisture measuring units incorporating microwave technology are used to make on-line, contactfree, immediate, precise and non-destructive measuring of the moisture in planiform product. The measuring devices AF • RF are designed for the measurement of application of moisture on webs with fixed measuring heads. Fields of application are:

Textile industry


- Liquor pick-up on fabric webs
- Dyeings and wet-in-wet applications independent from sort of fibres and colour
- Latex- and foam-coating for carpets
- Applications at non wovens
- Filters
- · Moisture at felts
- Water based coatings
- Minimal applications
- Tyre cords

Non-textile industries

- Paper, cardboard
- Adhesives
- Veneer panels
- Laminate boards
- Pluster boards
- · Building boards
- Sausage casings
- · Medical sector

Sensor principle

Measurement of the material moisture is based on microwave absorption by water. A semiconductor oscillator transmits microwave energy through the web. The non-absorbed part of the energy is received on the opposite side by a microwave receiver. The amount of absorption is a measurement of the absolute moisture content.



BENEFIT FOR CUSTOMER

- Easy operation
- Requires no maintenance
- Short payback time

Microwave sensor types static

AF 120 with 1 pair of measuring heads: Measuring range 0 .. 2000 g H₂0/m²

RF 120 with 1 pair of measuring heads: Measuring range 0 .. 200 g H_2 0/m²

Type A for measurement on cold webs max. 50 °C with active heads

Type P for measurement on hot webs max. 100 °C with passive heads

PLEVA MW B evaluation electronic box

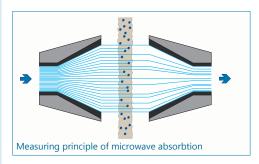
The new PLEVA Process box MWB is designed to connect the microwave sensor equipment and to use calibration curves for the different measuring ranges into moisture in gH₂0/m² with automatic optimization of the range.

The box is equipped with display and keypad to adjust the measuring ranges and to select the type of interface for visualization PLEVATEC and others.

140


120

100











Moisture measurement traversing

Material moisture profile

Application of traversing microwave heads

The traversing moisture measuring units with microwave technology are used to make measurements of the moisture across the width in planiform products webs. The measuring device MP 120 is working in traversing mode continuously or with predetermined positions over the fabric width.

The traversing microwave measurement technique can be used in a large field of application for textile, non-woven, carpet, foil, paper, cardboard, wood, building board, etc.

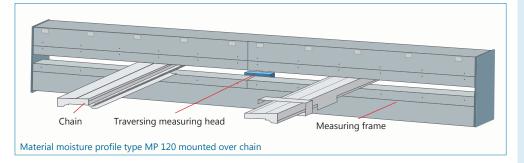
Type MP 120

Microwave moisture profile MP 120 traversing

MP 120 with 1 pair of traversing heads:

- Measuring range 0 .. 2000gH₂0/m²
- Measurement on cold webs, max. 50 °C
- Working width 2000 mm up to 5200 mm
- Fabric running horizontal or vertical
- · Automatic zero point check

- · Automatic adaption to the product width
- Continuous traversing or predeterminable positions
- Adjustable traversing speed
- Variable adjustable measuring points over width



FEATURES OF PRODUCT

- · Web can pass horizontal or vertical
- · Large distance 60 mm between the measuring heads
- · Automatic adaption to the product width
- · Automatic zero point check
- Measurement in traversing mode or in position mode
- · Highly accurate measurement

Process control system for MP 120

The visualization and control for the MP 120 are integrated in a protective stand cabinet.

Traversing control for MP 120

For the traversing system MP 120 a PLC is used, which is built together with a servo inverter in the cabinet.

0 Visualization and protective cabinet

Visualization PLEVATEC

The industrial PC panels are equipped with latest state of touchscreen technology. All informations are visible at a glance and the operation is simple and user friendly.

Several versions of software are available for the PLEVATEC visualization for monitoring and control, modular software functions such as, tolerance mo-



nitoring, trend as well production report. Screen of online monitoring MP 120 MP 120 traversing microwave measurement installed at coating line in front of a stenter

MP 120

BENEFIT FOR CUSTOMER

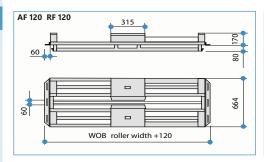
- · Complete quality control
- Tolerance control of production specifications
- · Minimal calibration effort

AF · RF MP 120

Microwave sensors static

Type AF 120 • RF 120

Technical Data



Sensor AF 120 • RF 120

Ambient temperature sensor: max. 50 °C

Temperature of webs: for type A: max. 50 °C

for type B: max. 100 °C Measuring range AF 120:

0 .. 2000 g H₂0/m2 0 .. 200 g H₂0/m² RF 120:

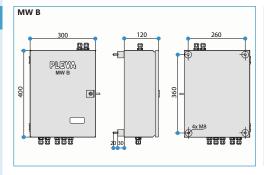
(using calibration curve) +/- 1 % of measuring range Measurement accuracy: not better than +/- 0.3 g H₂0/m² absolute

Adjustment time: inertia free

Frame dimension for: fabric width up to 5500 mm Weight approx.: 70 kg (frame width 2000 mm)

Microwave evaluation electronic

Type MW B



Electronic Box MW B

Sensors maximal one set of: AF120 • RF120 Ambient temperature: max. 50 °C 24V DC (+/- 10%) Power supply: 50 VA Power consumption: 2.0 Amps Current:

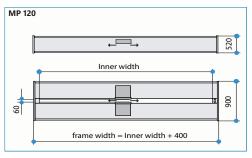
Communication: RS485 serial PLEVA, MININET Protocols: CAN-Bus

3 signals 0/4 .. 20mA Analogue outputs:

(isolated) 10 kg

Microwave sensor traversing

Type MP 120



Traversing system MP 120

Weight approx.:

Ambient temperature sensor: Type MP 120 max. 50 °C max. 50 °C Temperature of webs: Measuring range MP 120: 0 .. 2000 g H₂0/m² (using calibration curve) +/- 1 % of measuring range

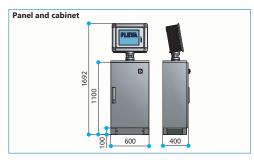
Measurement accuracy: not better than

+/- 0.8 g H₂0/m² absolute inertia free fabric width up to 5200 mm

Adjustment time: Frame dimension for:

Visualization and control

Type PLEVATEC



Accessories optional

- · Visualization PLEVATEC for front panel mounting
- Protective cabinet for visualization and mounting plate
- Control packages for vacuum slot or for S-roller padders
- Special holder for measuring frame
- Network data interface (CSV datafile transfer by USB or Ethernet LAN)
- · OPC UA, Profibus, Profinet

Available machines, measuring and control systems for different applications

- · StraightLiner for high-tech automatic straightening
- StructureDetector for distortion analysis, pick/course density and width measurement
- Add'nDry for coating, drying and heat-treatment processes with multiple sensors
- Dens'nDry for drying and fixation processes and pick/course density
- DrumDryControl for cylinder dryers
- SizeControl for controlled size pick-up
- PadderControl for continuous dyeing and cold pad batch dyeing
- Sensors for fabric temperature, exhaust humidity, oxygen, application and residual moisture

PLEVA

PLEVA GmbH Rudolf-Diesel-Str. 2 D-72186 Empfingen-Germany +49 (0) 7485 1004 +49 (0) 7485 1009 info@pleva.org www.pleva.org

